

QLA1x61-xxA0

100mW DFB/SOA Laser Diode Butterfly Package

C00105-02 March. 2024



1. **DESCRIPTION**

The QLA1x61-xxA0 is a distributed feedback (DFB) laser with integrated semiconductor optical amplifier (SOA) for use in seeder and sensing applications. The laser is assembled into a 14-pin butterfly package with an optical isolator and a thermo-electric cooler.

2. FEATURES

- High fiber output power >100mW
- Single longitudinal mode operation at 1030, 1064, 1122 and 1188nm
- Fiber-pigtailed 14-pin butterfly package with a TEC
- Optical isolator integration
- Polarization maintaining fiber integration

3. APPLICATION

- Seeder
- Sensing
- Wavelength Conversion

4. ABSOLUTE MAXIMUM RATING

PARAMETER	SYMBOL	RATING	UNIT
Optical Output power	P _f	120	mW
DFB Forward Current	I _{FSOA}	200	mA
DFB Reverse Voltage	V _{RDFB}	2	V
SOA Forward Current	I _{FSOA}	320	mA
SOA Reverse Voltage	V _{RSOA}	2	V
TEC Drive Current	I _{TEC}	2	А
TEC Drive Voltage	V _{TEC}	4.3	V
Operation Temperature	T _c	0 to 60	°C
Storage Temperature	T _{stg}	-40 to 85	°C
Lead Soldering Temperature (5 s)	T _{sld}	230	°C

#QD LASER

QLA1x61-xxA0

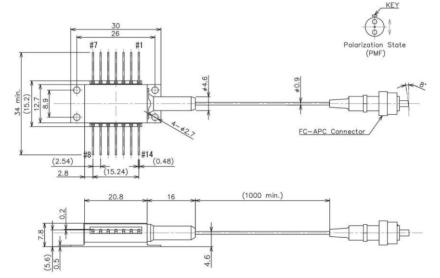
C00105-02

5. OPTICAL AND ELECTRICAL CHARACTERISTICS

$(T_{LD} = 25^{\circ}C, unless otherwise specific$							specified)
PARAMETER		SYMBOL	TEST CONDITION	MIN	TYP	MAX	UNIT
Peak Wavelength	QLA1061-30A0	$\lambda_{ m p}$	CW, P _f =100 mW	1025*	1030*	1035*	nm
	QLA1061-64A0			1059*	1064	1069*	
	QLA1161-22A0			1117*	1122	1127*	
	QLA1161-88A0			1183*	1188	1193*	
Fiber Output Power		\mathbf{P}_{f}	CW	100	-	-	mW
Threshold Current		I _{th}	CW	-	30	-	mA
DFB Operation Current		I _{opDFB}	CW, $P_f = 100 \text{ mW}$	-	100	180	mA
DFB Operation Voltage		VopDFB	CW, Pf=100 mW	-	-	2.5	V
SOA Operation Current		IopSOA	CW, $P_f = 100 \text{ mW}$	-	250	300	mA
SOA Operation Voltage		VopSOA	CW, $P_f = 100 \text{ mW}$	-	-	2.5	V
Sidemode Suppression Ratio		SMSR	CW, P _f =100 mW	-	40	-	dB
Polarization Extinction Ratio		PER	CW, P _f =100 mW	15	20		dB
Thermistor Resistance		Rth	$T_{LD} = 25^{\circ}C, B=3900K$	9.5	10	10.5	kΩ

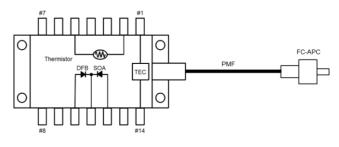
*Peak wavelength tolerance of +/-1nm is available as an option.

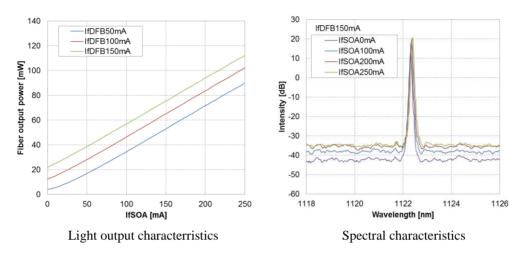
6. OUTLINE DRAWING



7. PIN CONFIGURATION

No.	Description	No.	Description
1	TEC (+)	8	NC
2	Thermistor	9	NC
3	NC	10	DFB Anode
4	NC	11	Common Cathode
5	Thermistor	12	SOA Anode
6	NC	13	Case Ground
7	NC	14	TEC (-)





8. TYPICAL OPERATING CHARACTERISTICS

9. NOTICE

• Safety Information

This product is classified as Class 3B laser product, and complies with 21 CFR Part 1040.10. Please do not take a look at laser lighting in operations since laser devices may cause troubles to human eyes. Please do not eat, burn, break and make chemical process of the products since they contain GaAs material.

• Handling products

Semiconductor lasers are easily damaged by external stress such as excess temperature and ESD.

Please pay attention to handling products, and use within range of maximum ratings.

QD Laser takes no responsibility for any failure or unusual operation resulting from improper handling, or unusual physical or electrical stress.

• RoHS

This product conforms to RoHS compliance related Directive (EU) 2015/863.



QD Laser, Inc.

Contact : info@qdlaser.com https://www.qdlaser.com

Copyright 2013-2024 All Rights Reserved by QD Laser, Inc.

Keihin Bldg. 1F 1-1 Minamiwatarida-cho, Kawasaki-ku, Kawasaki, Kanagawa Zip 210-0855 Japan

All company or product names mentioned herein are trademarks or registered trademarks of their respective owners. Information provided in this data sheet is accurate at time of publication and is subject to change without advance notice.